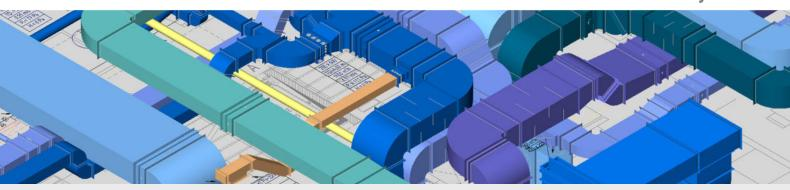


Ventpack

The most productive software for designing ventilation, air conditioning and smoke control systems

www.fluid-desk.com



The ultimate 3D CAD & BIM platform for HVAC industry proffesionals

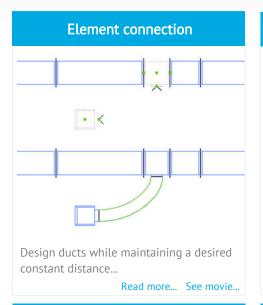
Design and optimize HVAC systems configure and purchase components, manage you projects and calloborate with your team through the cloud

Supported platforms: AutoCAD 2018-2020 BricsCAD V19-V20 Pro/BIM

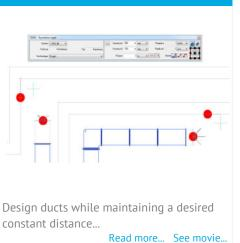
Standalone version available since 2020!

Reasons why people are enthusiastic about Ventpack

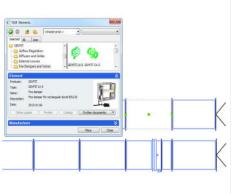
Six main drawing function



Continuous drawing with offset



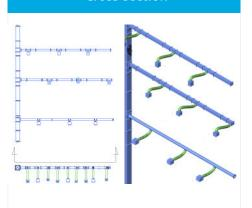
Insert element



Insert a fan or other fitting from the library into an existing sraight duct...

Read more... See movie...

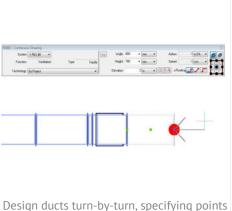
Cross section



Create cross section views of selected elements...

Read more... See movie...

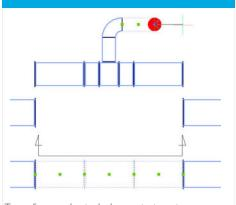
Continuous drawing



on the drawing...

Read more... See movie...

Auxiliary cross section



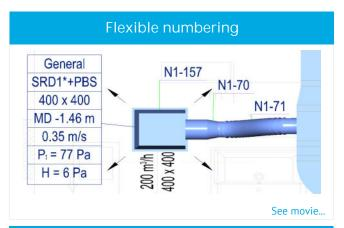
Transform selected elements to a temporary cross section view...


Read more... See movie...

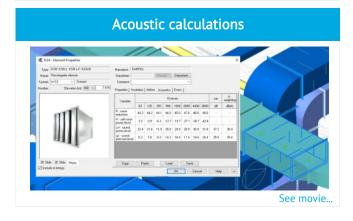


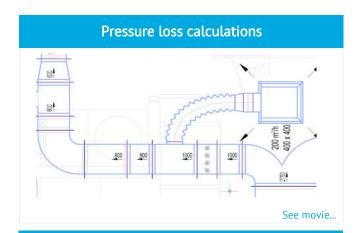
Ventpack

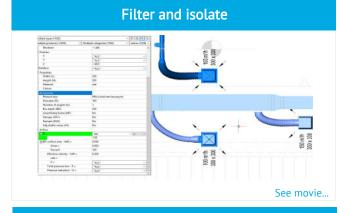
A comprehensive suite of engineering functions

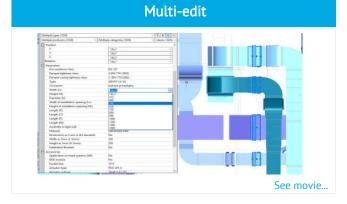












Proficient use within one working day

Contact our team, schedule your training session and see for yourself:

E-mail: support@fluid-desk.com Tel: +48 609 85 98 62 Skype: FLUID DESK SUPPORT



