## **HOW TO INSTALL FLUID DESK SOFTWARE?**

FLUID DESK software runs under AutoCAD (2015-2020 full version) and BricsCAD V20 Pro/Platinum/BIM. If you would like to work under BricsCAD you should download version supported by FLUID DESK.

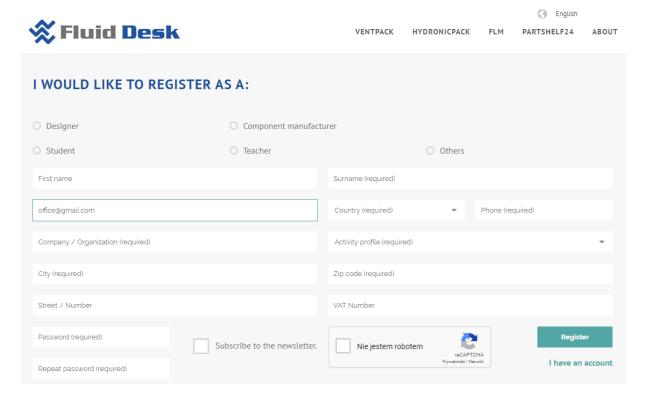
## **RUN FLUID DESK SOFTWARE UNDER BRICSCAD**

To download BricsCAD and FLUID DESK tools you have to register on <a href="https://www.fluid-desk.com/home/#">https://www.fluid-desk.com/home/#</a>

1. Add your e-mail address and click download



2. Register yourself



3. Confirm your registration checking your e-mail address

4. Choose More download option to download BricsCAD

office@gmail.com

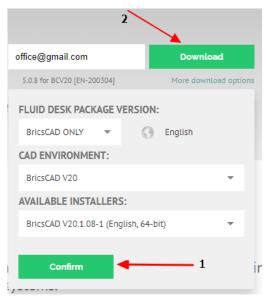
5.0.8 for BCV20 [EN-200304]

More download options

On FLUID DESK PACKAGE VERSION choose BricsCAD only

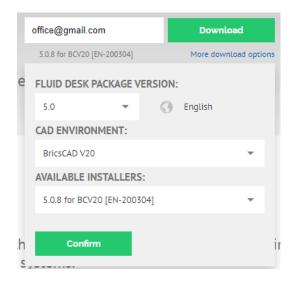


6. Click Confirm (1) and Download (2)



7. Install BricsCAD

 To download FLUID DESK software, choose on FLUID DESK PACKAGE VERSION 5.0



office@gmail.com

5.0.8 for BCV20 [EN-200304]

More download options

English

CAD ENVIRONMENT:

BricsCAD V20

AVAILABLE INSTALLERS:

5.0.8 for BCV20 [EN-200304]

9. Click Confirm (1) and Download (2)

## FLUID DESK software contains several modules

- FLM (FLUID DESK Library Manager)
- Hydornicpack (Heating and Cooling water systems)
- Project Explorer (Supporting multistory building)
- SLD (Single Line Drawing)
- Ventpack (Ventilation, smoke control, air-condition systems)
- All library

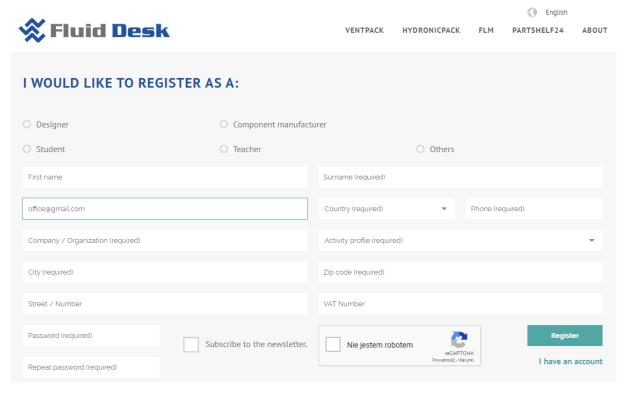
You can install whole package or chosen modules. FLM need to be always install because it is core module for running all others tools.

## **RUN FLUID DESK SOFTWARE UNDER AUTOCAD**

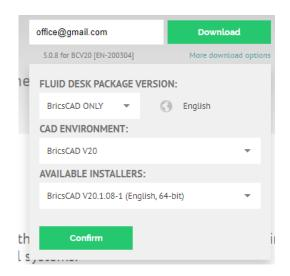
1. Add your e-mail address and click download



2. Register yourself

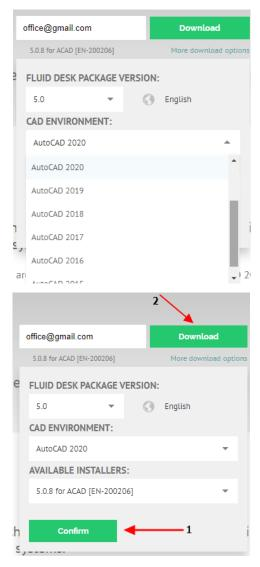


- 3. Confirm your registration checking your e-mail address
- 4. Choose More Download Option
- 5. On FLUID DESK PACKAGE VERSION choose FLUID DESK 5.0



In CAD ENVIRONMENT choose AutoCAD version

7. Click Confirm (1) and Download (2)



8. Install FLUID DESK SOFTWARE under AutoCAD.

FLUID DESK software contains several modules

- FLM (FLUID DESK Library Manager)
- Hydornicpack (Heating and Cooling water systems)
- Project Explorer (Supporting multistory building)
- SLD (Single Line Drawing)
- Ventpack (Ventilation, smoke control, air-condition systems)
- All library

You can install whole package or chosen modules. FLM need to be always install because it is core module for running all others tools.